

Scalable, Profitable Growth: Leveraging Vertical Integration & Winning Brands

Investor Presentation January 2020



Overview of C21 Investments

Who we are today

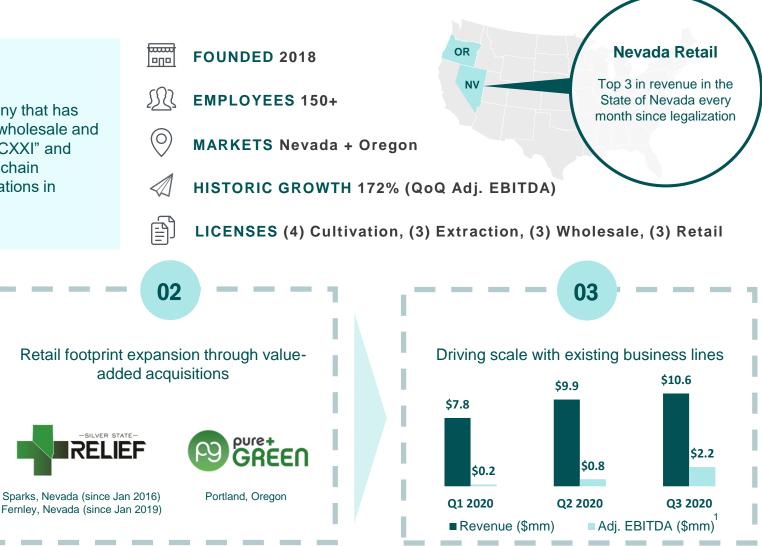
01

Leveraging established brands in captive

channels across multiple states

RELIEF

C21 Investments is a vertically integrated cannabis company that has operations covering cultivation, extraction, branded CPG, wholesale and retail. We are listed on the Canadian Stock Exchange as "CXXI" and OTCQB Venture Market as "CXXIF". We have deep value chain expertise, significant existing revenues, and scalable operations in strategic markets.





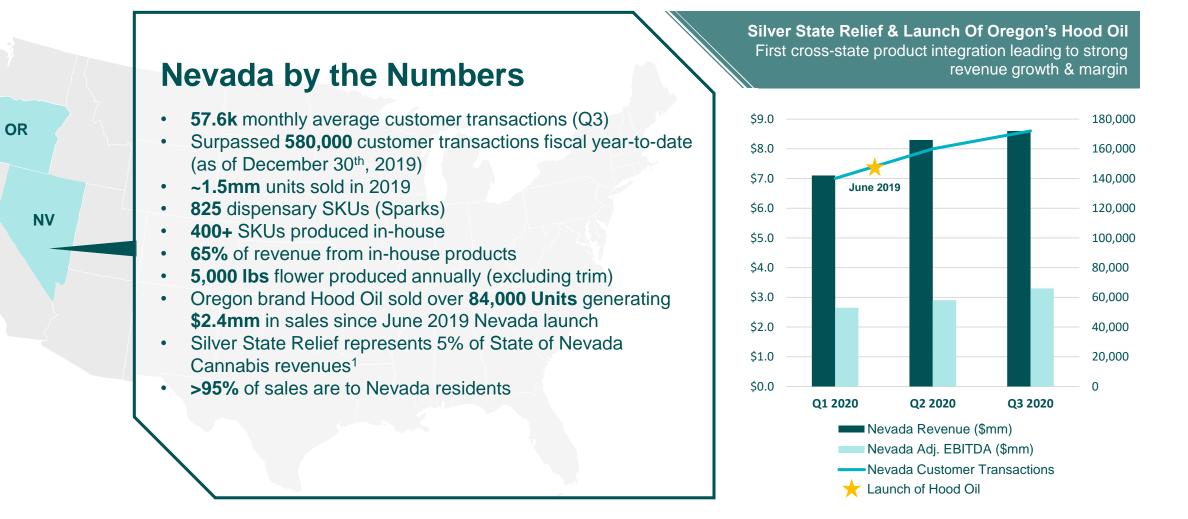
SOCIE

The C21 Difference





C21 Assets Hold a Unique Market Position





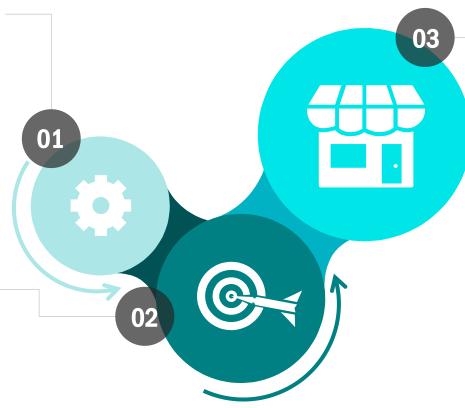
Vertically Integrated Business Model with Scalable Platforms

Cultivation and Extraction Expertise

240,000 sq. ft. Indoor/Outdoor Capacity 360,000 grams Monthly Extraction Capacity 12,500+ Ibs of Flower Produced Annually

In-Demand Consumer Branded Products

5 Brands – 400 SKUs Award-Winning Quality & Consistency Consumer Brands Reach with over 78,000 Instagram Followers



High Traffic Retail Sales

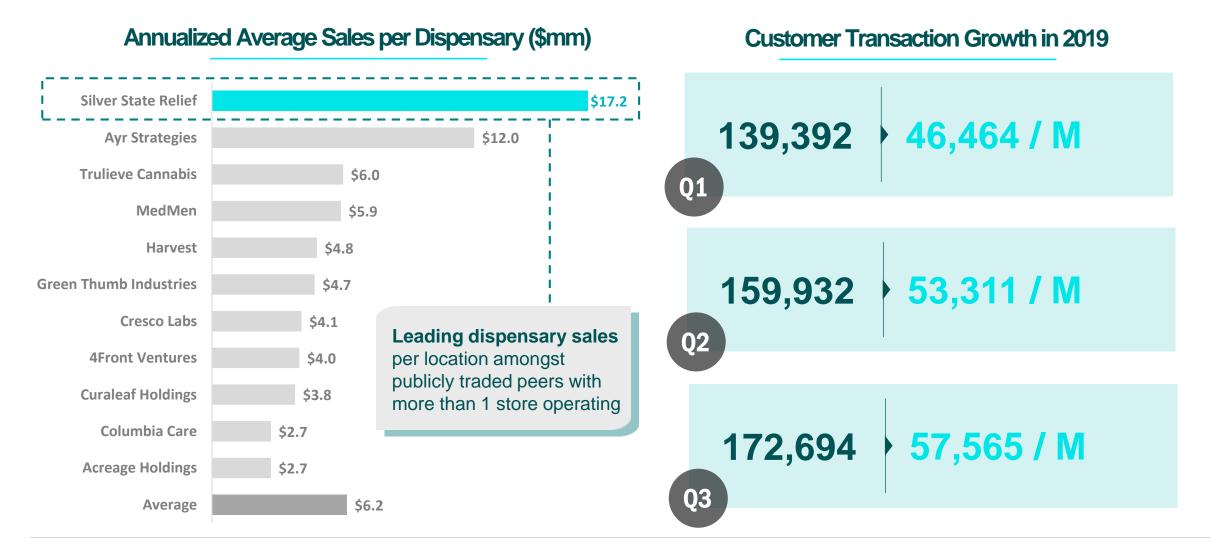
17,000 sq. ft. of Dispensaries
Approx. 1,900 Customer Transactions
daily (over 580,000 Year-to-date) in Nevada
5% of State of Nevada Sales in Q3 2019¹

A Model with High Scalability

- We have built 2 Nevada dispensaries thus far, and both started to generate positive EBITDA within 3 months
- 83,000 sq. ft. of additional leased space at Nevada cultivation / production facility available for use



Operational Excellence in Retail Distribution



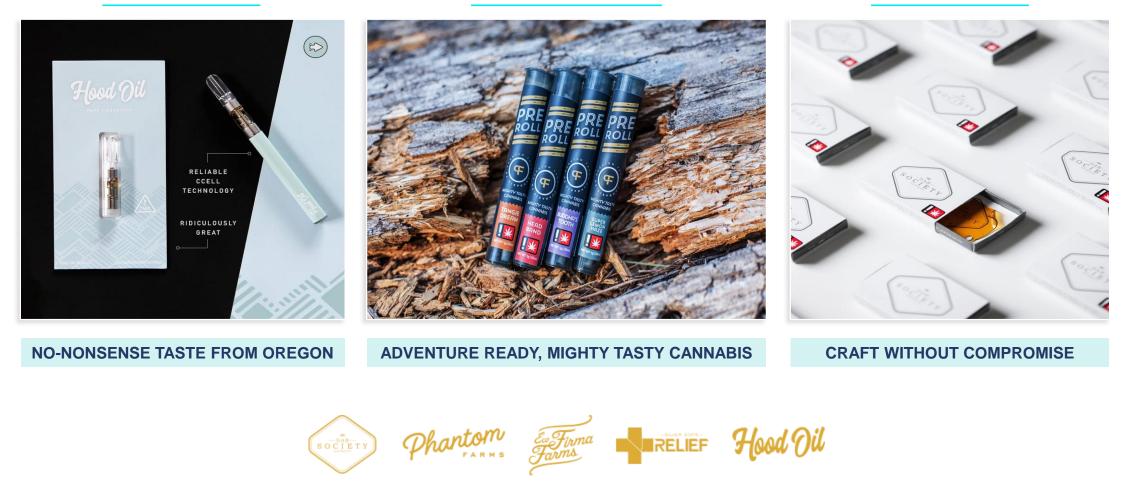


Brands To Meet Every Need

Hood Oil

Phantom Farms

Dab Society




Phantom Farms

STRONG LEGACY BRAND WITH MARKET PENETRATION & CONSUMER LOYALTY


- Clean Green Certified, High Quality THC/CBD Flower Strains
- Popular Phantom Vapes & Pre-Rolls
- Over 100 SKUs Total (More SKUs at Curaleaf Portland than Cura Select)
- Launched Product Line In Nevada, with Phantom Flower Having One of the Highest THC Levels in State at 28.24%
- CBD Line Recently Launched in Nevada
- Almost 50,000 Instagram Followers, Showcasing Brand Reach & Consumer Loyalty







Branded Product Portfolio



CO2 Vape Pen Live Resin Vape Pen

Distillate Vape Pen

Live Resin Extract

Cured Resin Extract

Bulk Flower

Pre-Rolls

Capsules / Tinctures CBD Cured Resin Vape Pen

CBD CO2 Vape Pen

CBD Resin Extracts









p.9

Organic Growth Strategy

Leveraging the Integration of our Oregon Legacy Brands into Nevada

Continue integration strategy of Oregon's expertise & brands into Nevada

Launched In-House & Wholesale Phantom Farms flower with highest THC levels at Silver State – 28.24% THC pre-rolls, vapes

Scale Nevada extraction (allocating redundant Oregon equipment)

Brand Distribution/Licensing agreements with strategic partners

Launch online CBD direct-to-consumer





DS

Scalable Retail Model

Leverage our profitable, scalable Silver State dispensary model for accretive joint ventures & acquisitions

Intensify presence in Nevada through joint ventures

Scale-up the Silver State cultivation facility by leveraging buildout through strategic partnerships

Acquire additional Nevada dispensaries and apply our scalable, profitable retail model

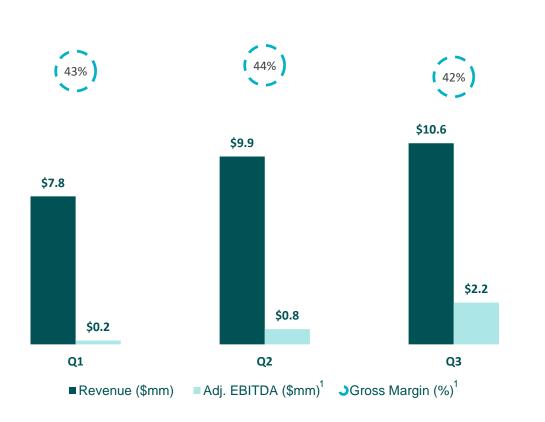
Continue to reconfigure Oregon assets while applying the same vertical integration principles succeeding in Nevada

Licensing agreements/partnerships allowing our brands to enter new states

Increase revenue growth exponentially through partnerships in Nevada for dispensary access & grow/process/formulation expertise



Path to Profitability



3rd in adj. operating income for reporting U.S. Operators^{1,2,3}

21% EBITDA margin – **TOP 5** for reporting U.S. Operators^{1,2}

TOP 8 in adj. EBITDA for reporting U.S. Operators^{1,2}

Our Cost Savings Restructuring Plan has generated annual savings of **\$6mm** to date



Source: SEDAR (minimum \$7.5mm USD in revenue for last reported quarter) ¹Net IFRS Fair Value Adjustments of Biological Assets ²Based on latest quarterly reported financials for the period ending October 31, 2019 ³Defined as guarterly reported operating income less any accounting adjustments for the change in fair value of biological assets

Management Team and Board of Directors

SONNY NEWMAN CEO

Sonny is the founder of Silver State Relief and Silver State Cultivation in Nevada, and has several other companies in electronics, manufacturing, electronics distribution, real estate development and an investment company. Mr. Newman's proven operational and financial discipline in the cannabis and other sectors shows his ability to build solid teams and make strategic investments into opportunistic markets.

MICHAEL KIDD CPA, CA CFO & Director

Michael is a chartered accountant with extensive experience at the executive level in several industries in both larger organizations and start-ups.

SKYLER PINNICK CMO & Director

Sky is a commercial film director producing national commercials and videos for companies such as Facebook, Nike, GoPro, RedBull, Garmin, and PetSmart.

BRUCE MACDONALD Director

Bruce is a seasoned senior executive with more than 35 years of experience in financial services including extensive expertise in capital markets.

ROBERT CHENEY BA, LLB Director

Robert Cheney is an entrepreneur and investor with a background in media, film, internet technology and telecommunications

WILL WERDEN Director

Will has over 30 years of experience in global horticulture, specializing in outdoor and indoor grow practices.



Comparable Companies & Capitalization

Figures priced at January 28, 2020 close Numbers in US\$, except per share values; shares in millions

Peer Comparables

Company	Share Price (C\$)	FD ITM Market Cap	TEV	Last Reported Q Revenue	Last Reported Q adj. EBITDA	EV/Revenue (ratio) ¹	EV/EBITDA (ratio) ¹
4Front Ventures ²	\$0.68	\$279.2	\$354.2	\$16.9	(\$4.6)	5.2x	-
Planet 13	\$2.12	\$245.1	\$216.1	\$16.7	\$3.4	3.2x	15.9x
Liberty Health Sciences ³	\$0.69	\$181.5	\$174.4	\$12.2	\$3.3	3.6x	13.0x
Vireo Health	\$1.42	\$126.5	\$98.4	\$8.0	(\$5.9)	3.1x	-
Flower One	\$0.76	\$108.2	\$187.9	\$2.5	(\$3.0)	18.8x	-
Slang Worldwide	\$0.38	\$85.0	\$66.4	\$7.1	(\$1.2)	2.4x	-
Cansortium	US\$0.40	\$76.1	\$119.0	\$7.4	(\$2.7)	4.0x	-
Halo Labs	\$0.25	\$64.7	\$62.3	\$7.2	(\$1.5)	2.2x	-
1933 Industries	\$0.20	\$44.2	\$41.4	\$3.0	(\$1.4)	3.5x	-
C21 Investments	\$0.62	\$46.4	\$76.0	\$10.6	\$2.2	1.8x	8.7x

Capitalization Summary

Share Price (C\$)	\$0.62
Share Price (US\$)	\$0.47
Common Shares	89.3
Committed Shares Pending Issuance	8.9
Fully Diluted ITM Shares Outstanding	98.1
FD ITM Equity Value	\$46.4
Less: Cash	(\$2.0)
Plus: Debt	\$31.6
Enterprise Value	\$76.0



USD:CAD at 1.3108; cap table as of January 30, 2020 ¹Most recent company reported actuals annualized ²Revenue includes non-IFRS managed revenue for the quarter at \$9.4mm ³EBITDA excludes a one-time gain on sale of C\$14.1mm

GET IN TOUCH

CSE: CXXI OTCQB: CXXIF

telephone +1 833 BUY-CXXI (289-2994) address

Canada office

Suite 820-1075 W. Georgia Street, Vancouver B.C. V6E 3C9 Email

info@cxxi.ca